#### CONCORD BIOTECH LIMITED

B-1601-1602, B-wing Mondeal Heights, Iskcon Cross Road, S. G. Highway, Ahmedabad-380015, Gujarat. Phone: +91-79-68138700 Fax: +91-79-68138725 CIN No.: L24230GJ1984PLC007440

Email ID: complianceofficer@concordbiotech.com

February 09, 2024

To

The Manager, Listing Department

National Stock Exchange of India Ltd.

Plot No. C/1 G Block,

Bandra-Kurla Complex, Bandra (East),

Mumbai -400 051 Symbol: CONCORDBIO To

General Manager, Listing Department

**BSE Limited** 

Phiroze Jeejabhoy Towers,

Dalal Street,

Mumbai – 400 001 Scrip Code: 543960

Dear Sir/Ma'am,

#### Sub.: Investor's Presentation for the Third Quarter and Nine months ended December 31, 2023

Pursuant to Regulation 30 of Schedule III Part A of SEBI (Listing Obligations and Disclosure Requirements) Regulations, 2015," INVESTOR'S PRESENTATION" on Financial Results for the Third quarter and Nine months ended December 31, 2023 is enclosed.

Kindly take the above on records.

Thanking you,

**For Concord Biotech Limited** 

Prakash Sajnani Company Secretary and Compliance Officer M. No. F6242

Encl: As above

-----

Regd. Office & Plant: 1482-1486, Trasad Road, Dholka, Dist. Ahmedabad-382225. (India) Phone: +91-2714-222604, 398200 Fax: +91-2714-222504 Website: www.concordbiotech.com



### Safe Harbor

#### CONCORD BIOTECH

Biotech for Mankind..



This presentation and the accompanying slides (the "Presentation"), which have been prepared by **Concord Biotech Limited** (the "Company"), have been prepared solely for information purposes and do not constitute any offer, recommendation or invitation to purchase or subscribe for any securities, and shall not form the basis or be relied on in connection with any contract or binding commitment whatsoever. No offering of securities of the Company will be made except by means of a statutory offering document containing detailed information about the Company.

This Presentation has been prepared by the Company based on information and data which the Company considers reliable, but the Company makes no representation or warranty, express or implied, whatsoever, and no reliance shall be placed on, the truth, accuracy, completeness, fairness and reasonableness of the contents of this Presentation. This Presentation may not be all inclusive and may not contain all of the information that you may consider material. Any liability in respect of the contents of, or any omission from, this Presentation is expressly excluded.

Certain matters discussed in this Presentation may contain statements regarding the Company's market opportunity and business prospects that are individually and collectively forward-looking statements. Such forward-looking statements are not guarantees of future performance and are subject to known and unknown risks, uncertainties and assumptions that are difficult to predict. These risks and uncertainties include, but are not limited to, the performance of the Indian economy and of the economies of various international markets, the performance of the industry in India and world-wide, competition, the company's ability to successfully implement its strategy, the Company's future levels of growth and expansion, technological implementation, changes and advancements, changes in revenue, income or cash flows, the Company's market preferences and its exposure to market risks, as well as other risks. The Company's actual results, levels of activity, performance or achievements could differ materially and adversely from results expressed in or implied by this Presentation. The Company assumes no obligation to update any forward-looking information contained in this Presentation. Any forward-looking statements and projections made by third parties included in this Presentation are not adopted by the Company and the Company is not responsible for such third party statements and projections.

All Maps used in the presentation are not to scale. All data, information, and maps are provided "as is" without warranty or any representation of accuracy, timeliness or completeness





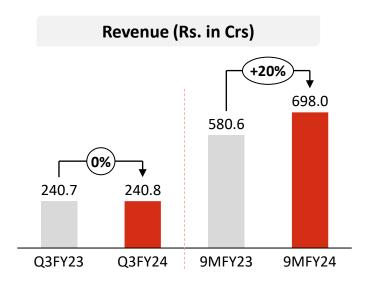
Q3 & 9MFY24 Key Financial Highlights

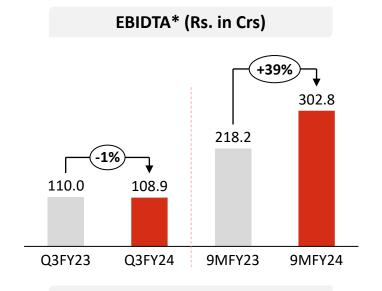
## Q3 & 9MFY24 Consolidated Financial Highlights

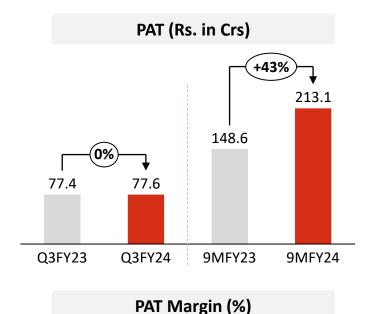
#### CONCORD BIOTECH

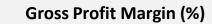
Biotech for Mankind..

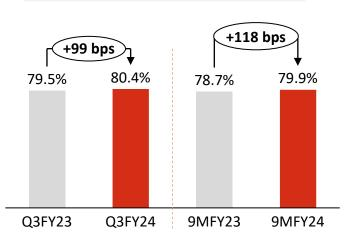


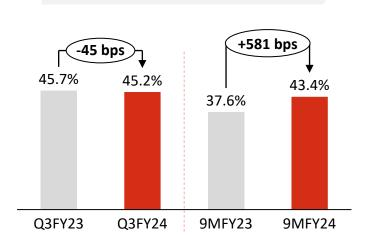




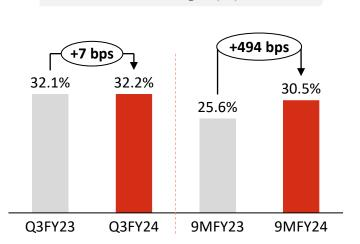








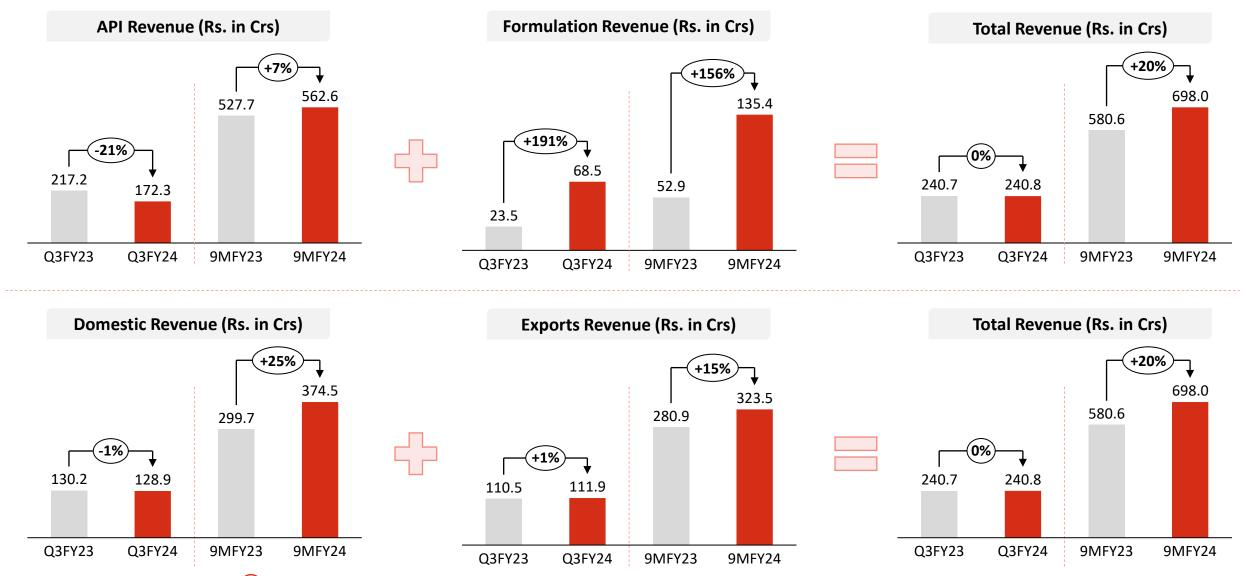
EBIDTA Margin\* (%)



## Q3 & 9MFY24 Key Operational Highlights

#### CONCORD BIOTECH





## Q3 & 9MFY24 Consolidated Profit & Loss Statement

### CONCORD BIOTECH



Profit and Loss (Rs. in Crs)	Q3FY24	Q3FY23	Y-o-Y	9MFY24	9MFY23	Y-o-Y	FY23
Revenue from Operations	240.8	240.7	0%	698.0	580.6	20%	853.2
Operating Expenses	47.1	49.4		140.4	123.6		180.2
Gross Profit	193.7	191.2	1%	557.6	457.0	22%	673.0
Gross Profit Margin	80.4%	79.5%	99 bps	79.9%	78.7%	118 bps	78.9%
Employee Cost	30.7	27.5		89.1	81.6		110.3
Other Expenses	57.1	52.0		171.3	161.2		219.4
Reported EBITDA	105.9	111.7	-5%	297.3	214.2	39%	343.3
Reported EBITDA Margin	44.0%	46.4%		42.6%	36.9%		40.2%
Share in Profit/(loss) in JV and Associates	3.0	-1.7		5.6	4.0		2.0
EBITDA (incl. Share in Profit/(loss) in JV and Associates)	108.9	110.0	-1%	302.8	218.2	39%	345.2
EBITDA Margin (incl. Share in Profit/(loss) in JV and Associates)	45.2%	45.7%	-45 bps	43.4%	37.6%	581 bps	40.5%
Other Income	8.2	9.2		23.0	23.1		54.0
Depreciation	13.5	13.8		39.9	39.8		35.3
EBIT	103.6	105.5	-2%	285.9	201.5	42%	326.5
Finance Cost	0.5	0.9		2.1	3.1		4.5
Profit before Tax	103.1	104.5	-1%	283.8	198.4	43%	322.0
Tax	25.5	27.2		70.8	49.8		81.9
Profit After Tax	77.6	77.4	0%	213.1	148.6	43%	240.1
Profit After Tax Margin	32.2%	32.1%	7 bps	30.5%	25.6%	494 bps	28.1%



## Consolidated Balance Sheet Statement

### **CONCORD BIOTECH**



Assets (in Rs. Crs)	Sep-23	Mar-23	
Non - Current Assets	795.4	786.3	
Property Plant & Equipment's	585.8	592.5	
CWIP	187.7	172.7	
Intangible assets	0.5	0.2	
Right of use asset	4.1	0.3	
Financial Assets			
Investments	1.2	0.1	
Other Financial Assets	7.7	10.2	
Other Non-Current Assets	1.9	7.6	
Other Non-Current Tax Assets	6.4	2.7	
Current Assets	755.6	727.7	
Inventories	219.9	212.3	
Financial Assets			
(i)Investments	150.2	136.9	
(ii)Trade receivables	267.0	273.8	
(iii)Cash & cash equivalents and Bank Balance	74.9	43.4	
Other Financial Assets	26.5	36.6	
Other Current Assets	17.2	24.7	
Total Assets	1551.0	1514.0	

Equity & Liabilities (in Rs. Crs)	Sep-23	Mar-23		
Total Equity	1354.3	1290.0		
Share Capital	10.5	10.5		
Other Equity	1343.9	1279.5		
Non-Current Liabilities	29.3	32.1		
Financial Liabilities				
(i) Borrowings	0.0	6.2		
(ii) Lease Liabilities	2.7	0.2		
Provisions	1.9	2.3		
Deferred Tax Liabilities	24.7	23.4		
Current Liabilities	167.4	191.9		
Financial Liabilities				
(i) Borrowings	18.7	25.0		
(ii) Trade Payables	76.1	93.8		
(iii) Lease	1.6	0.2		
(iv) Other Financial Liabilities	60.7	31.3		
Other Current Liabilities	7.4	5.1		
Current tax liabilities (net)	0.0	9.0		
Provisions	2.9	27.5		
Total Equity & Liabilities	1551.0	1514.0		

## H1FY24 Abridged Cashflow Statement

### **CONCORD BIOTECH**



Particulars (in Rs. Crs)	H1FY24	H1FY23	
Net Profit Before Tax	180.7	93.9	
Adjustments for: Non -Cash Items / Other Investment or Financial Items	13.1	41.6	
Operating profit before working capital changes	193.9	135.5	
Changes in working capital	45.5	3.0	
Cash generated from Operations	148.4	132.4	
Direct taxes paid (net of refund)	31.3	33.5	
Net Cash from Operating Activities	117.1	98.9	
Net Cash from Investing Activities	-28.7	-22.4	
Net Cash from Financing Activities	-85.8	-71.6	
Net Decrease in Cash and Cash equivalents	2.6	4.9	
Add: Cash & Cash equivalents at the beginning of the period	3.5	0.7	
Cash & Cash equivalents at the end of the period	6.1	5.6	





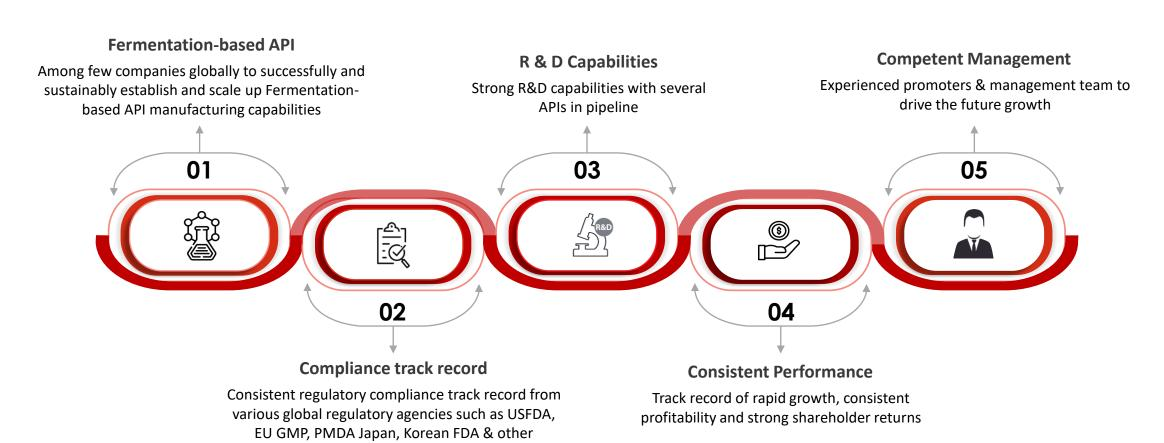
### About Concord Biotech

### **CONCORD BIOTECH**

Biotech for Mankind..



Concord Biotech Limited is a R&D driven biopharma Company that manufactures Active Pharmaceutical Ingredients (API) through fermentation & semi-synthetic process and finished formulations.



Founded in the year 2000, Concord has transformed from a single-product company to a broad-spectrum solution provider, offering products across diversified therapeutic segments.



emerging countries

## Concord Biotech Business Snapshot

### **CONCORD BIOTECH**

Biotech for Mankind..



Product Portfolio **25** 

Fermentation- based APIs

128+

API DMF's

20%+

Market Share by Volume in 5 Molecules

Infrastructure

1250m<sup>3</sup>

Total Installed Fermentation Capacity

3

Manufacturing facilities located at Dholka, Valthera and Limbasi

~802 mn

Units Formulation Capacity

Customer/ Fillings 200+

Customer Across Geographies Presence in

70+

Countries

77

Approved Products for Formulations

## Overview of API & Formulation

### **CONCORD BIOTECH**

Biotech for Mankind..





One of the **leading global** developers and manufacturers of **Fermentation-based APIs** 



Focus on Niche Fermentation API's with backward integration to KSM



Portfolio primarily includes **immuno**suppressant, Oncology, Anti-Infectives & Anti-Fungal APIs



Commercialization of Formulations segment in 2016 to capitalize on the **benefits of backward integration** 



Operate through **B2B model** across regulated and emerging markets
For India Market, operate via **B2B & B2C**model



Currently manufacturing **Oral Solid Dosages** (tablets, capsules and oral suspension)
Foraying into **Injectables** with our upcoming facility



25
Fermentation APIs

>128
DMFs Filed

**1,250m³** Fermentation Capacity



**77**Approved Products

4
ANDS Approvals for 6
products from US FDA

~802 Mn
Units Capacity



Source: Prospectus

## State-of-the-art Manufacturing Facilities

CONCORD BIOTECH

Biotech for Mankind..



Unit I (API) – Dholka, Gujarat



- Operations commenced in year 2000
- Spread across 112,302 sqm
- Installed Capacity of 450m<sup>3</sup>

Unit II (Formulations) – Valthera, Gujarat



- Operations commenced in year 2016
- Spread across 94,826 sqm
- Installed Capacity of ~802mn units

Unit III (API) – Limbasi, Gujarat



- Operations commenced in year 2021
- Spread across 596,309 sqm
- Installed Capacity of 800m³

+ Upcoming
Injectable Facility



1,250m<sup>3</sup>

**Total Installed Capacity** 



#### **Zero Discharge Plants**

All our facilities have effluent treatments plants (ETP) with Zero Discharge



#### PLI

Approved beneficiary of PLI Scheme focusing on fermentation-based APIs



#### ~802mn

Formulation Capacity, Manufacturing facility for Injectables under construction



#### **Audits**

Successful Audits and Inspections by Global Regulators and Customers



#### **Efficiency**

Flexible Plant Configuration for high productivity and efficiency

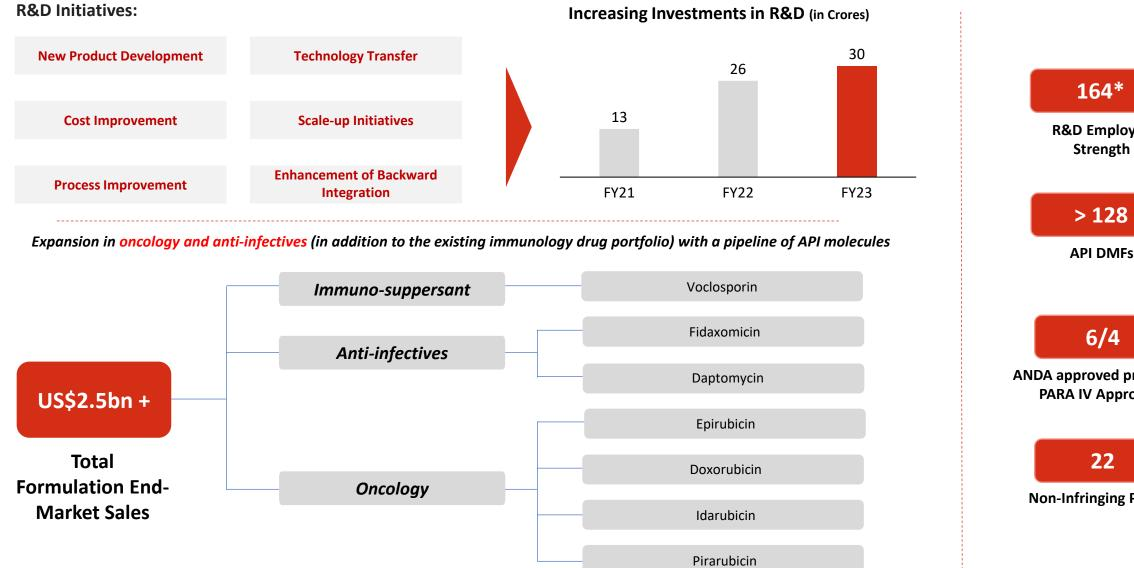


## Strong R&D Capabilities

#### CONCORD BIOTECH

Biotech for Mankind..





**R&D** Employee Strength

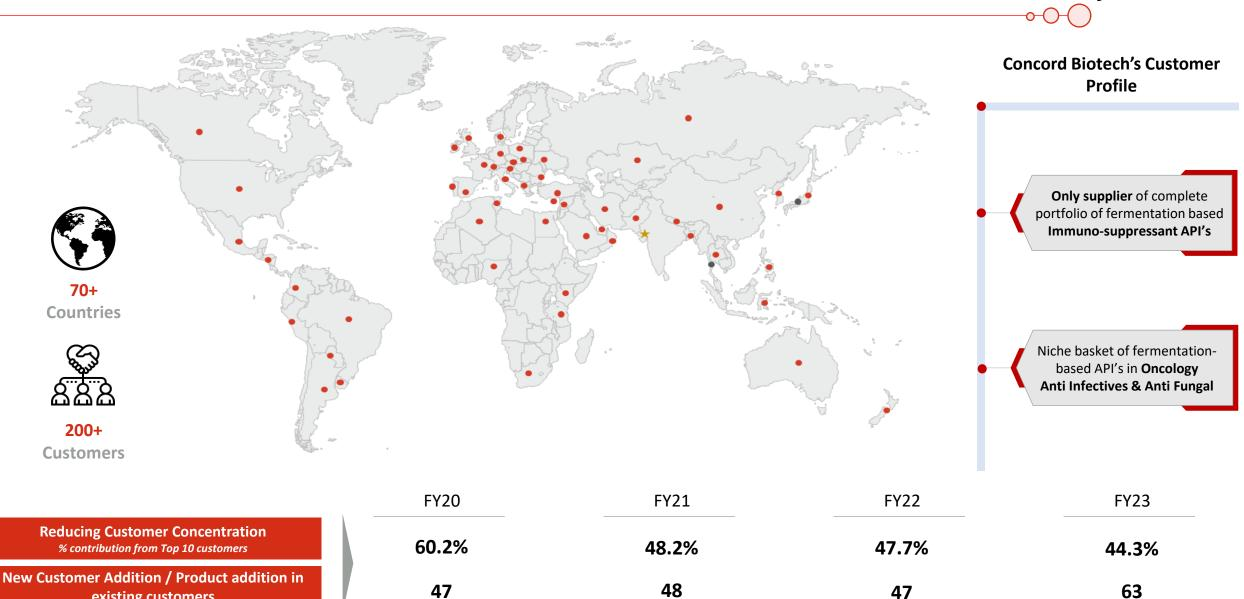
ANDA approved products/ **PARA IV Approvals** 

**Non-Infringing Processes** 

## Diversified Customer Base

### **CONCORD BIOTECH**

Biotech for Mankind..



Source: Prospectus

existing customers

47

## Paving the Way for Sustainability

#### CONCORD BIOTECH

Biotech for Mankind..

### **-**----

#### **Sustainable Manufacturing**

#### **Global Green Leadership**

#### **Environmental Conservation**

Our Vision for Sustainability We envision a manufacturing process that prioritizes environmental sustainability, ensuring minimal negative impact.

With our unwavering commitment to sustainability, we aspire to become global leaders in green initiatives.

Concord Biotech firmly believes in the preservation and conservation of the environment.

#### **Research & Development**

#### **Efficient Resource Management**

#### **Constant Improvement & Adaptation**

The Path of Sustainability

Our scientists and engineers work tirelessly towards finding eco friendly alternatives and optimizing existing processes.

Through meticulous planning and innovative techniques, we optimize resource consumption, minimize waste generation, and ensure a sustainable approach to production

By staying abreast of the latest advancements and industry trends, we continually refine our practices to be at the forefront of sustainable technology

#### **Key Highlights**

#### **Improved Water Quality**

By Implementing our advanced treatment methods, we contribute to the improvement of water quality. Our efforts lead to a reduction in chemical oxygen demand (COD) levels, reducing the freshwater requirement which increase the cleaner water for everyone.

#### **Reduced Ecological Harm**

We recognize the importance of protecting the environment. By minimizing our ecological footprint, we actively contribute to reducing harm to ecosystems and preserving biodiversity by planting trees in and around our premises.

#### **Driving a Sustainable Future**

Through our innovative practices
i. e. ZLD in effluent as well as reduce
90% sludge volume in dewatering
system, we play a crucial role in shaping
a world with reduced environmental
impact, ensuring a better tomorrow for
generations to come









Concord Biotech Limited Key Business Differentiators

# Key Differentiators

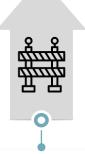
### **CONCORD BIOTECH**

Biotech for Mankind..





Strong Presence across Fermentation value chain



**High Entry Barriers** 



Market Leader in fermentation based Immunosuppressant API's

&

Focus on niche complex fermentation API's across multiple therapeutic areas



Wide product portfolio of niche formulations



Strong & Consistent Financial Track Record



Utilization & Capex to drive future growth



### Strong Presence Across Complex Fermentation Value Chain

#### CONCORD BIOTECH

Biotech for Mankind..





#### **Overview of Integrated Platform**



R&D



**Patents** 



Key Starting Material



API Manufacturing



**Formulations** 



Marketing & Distribution

Allows to Cater to Customer Specific Requirements



**Enhances Business Profile** 



**Strengthens customer relationships** 



## Creating Significant Entry Barriers

Biotech for Mankind..



Significant Entry Barriers



Complex Process & Technical Expertise



Operational Requirements (large scale fermenters)

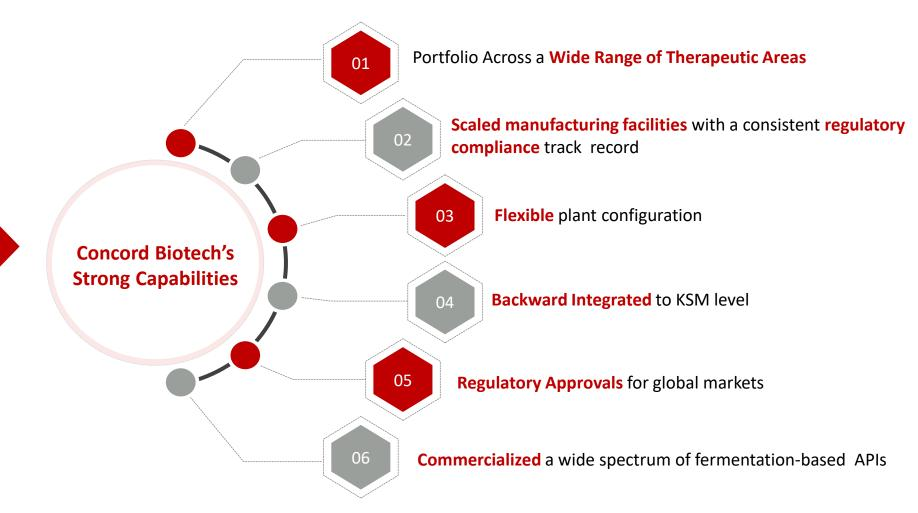


Capital Intensive Infrastructural Requirements



Long gestation Period

**Complex technical capabilities,** difficulties in scaling up operations and substantial capital investment required have resulted in **significant barriers to entry** in the fermentation-based API space



## Wide Spectrum of Niche Fermented API's

#### CONCORD BIOTECH

Biotech for Mankind..



## Immunosuppressant

- Tacrolimus
- Mycophenolate Mofetil
- Mycophenolate Sodium
- Cyclosporine
- Sirolimus
- Pimecrolimus

# 2 Oncology

- Temsirolimus
- Everolimus
- Romidepsin
- Mitomycin
- Dactinomycin
- Staurosporin
- Midostaurin

### Anti-Bacterial

3

- Mupirocin
- Mupirocin Calcium
- Polymyxin B Sulphate
- Teicoplanin
- Vancomycin Hydrochloride



#### **Anti-Fungal**

- Anidulafungin
- Capspofungin Acetate
- Micafungin Sodium
- Amphotericin B
- Nystatin



- Lovastatin
- Pravastatin Sodium
- Enzymes



\*DMF Fillings across Geographies

## DMF Fillings Across Geographies

### **CONCORD BIOTECH**

			<u>U 1</u>			<b>→</b>
	Molecules	US	EU	Canada	Japan	China
Immuno- Suppressants	Tacrolimus	✓	✓	✓	✓	✓
	Mycophenolate Mofetil	✓	✓	✓	✓	
	Mycophenolate Sodium	✓	✓	✓		✓
	Cyclosporine	✓	✓	✓	✓	✓
	Sirolimus	✓	✓		✓	
	Pimecrolimus	✓				
	Temsirolimus	✓				
	Everolimus	✓	✓	✓	✓	
logy	Romidepsin	✓				✓
Oncology	Mitomycin	✓	✓			
	Dactinomycin	✓				
	Midostaurin	✓				
Anti- Bacterial	Mupirocin	✓	✓	✓		✓
	Mupirocin Calcium	✓	✓	✓		
	Vancomycin Hydrochloride	✓	✓			
ers	Lovastatin	✓	✓			
- Others	Pravastatin Sodium	✓	✓			



### Wide Range of Formulation Product Portfolio for India Markets

#### CONCORD BIOTECH

Biotech for Mankind..



#### **Critical Care**

#### **Antifungals**



- Amfoterol™
- Anicord<sup>™</sup>
- Caspocon™
- Micacord™

- Vorixia<sup>™</sup>
- Picocord **GRTM**

#### **Antibiotics**



- Dapute<sup>™</sup>
- Fosutrac<sup>™</sup>
  - Cricolist<sup>™</sup>
- Pobix™
- Teicocord<sup>™</sup>
- Vanogard™
  - Tigicon™
- Mepecon<sup>™</sup>
  - Primataz™
- Mepecon
- Muprevent<sup>™</sup>

Minocrit<sup>™</sup>

#### **Plasma Products**



- Gamacon™
- Obulin<sup>™</sup>

### **Nephrology**

#### **Transplant & Immunology**



- Tacrocord
- Mofecon
- Evercon
- Conimune ME

- Cyclograf
- Valocon
- Conimab

#### **Chronic Kidney Disease**



- Darbecon
- Epocord
- Sevecord
- Coniron

- Cinacet
- Nabosis
- Valolog
- Upshield
- Milipro
- Kanilev

Kalcord

Picatol

#### **Antifungals**



- Conimab
- Gammacord



### Wide Range of Formulation Product Portfolio for Overseas Markets



Biotech for Mankind..



### **Regulated Markets**

#### **Product Name**

Mycophenolate Mofetil Capsules



Mycophenolate Mofetil Tablets

Tacrolimus Capsules USP











**Emerging Markets** 

#### **Product Name**

Mycophenolate Mofetil Capsules

Mycophenolate Mofetil Tablets

Mycophenolate Mofetil Suspension

Mycophenolate Sodium 180mg Tablets

Mycophenolate Sodium 360mg Tablets

Tacrolimus 0.5mg Capsules

Tacrolimus 1mg Capsules

Tacrolimus 5mg Capsules



## Key Growth Drivers

### **CONCORD BIOTECH**

Biotech for Mankind..



API



Expanding API Portfolio



Marketing existing APIs to new customers



Increasing wallet share with existing customers

**Formulations** 



Expanding portfolio through own development & in-licensing



Launching new dosage forms including injectables




Expanding geographic reach in India, EMs and the US

**CDMO** 



Leverage established fermentation platform, strong R&D, manufacturing and relationships with global players



Completed 2 CDMO projects and 1 under progress

**Operational Efficiencies** 



Focus on process efficiency, operating leverage and product mix



